


ESBC Series ESBC32, 64, 128, 256, 512 Automated blood culture systems









×

Description

ESBC Automated Blood Culture Systems are designed to accurately detect and recover microorganisms from blood and normally sterile body fluids (SBF). Runtime detection and sophisticated algorithms minimize false negatives and shorten time to positive detection.

Features

- Colorimetric detection technology means faster results
- Results are accurate when bottles are delayed in transit
- The system detects a wider range of both common and fastidious organisms
- Efficient workflow of "Scan- Load" reduces risk of error
- Smart temperature control system ensures the temperature stability
- Light, sound and color alarm mechanism for negative/positive results
- Software provides access to Laboratory Information System (LIS)
- Various capacities (32-512) for any size labs

Models




ESBC32 Size: 415x580x440 mm Weight: 30Kg




ESBC364 Size: 780x640x350 mm Weight: 51Kg



ESBC128 Size: 930x650x650 mm Weight: 128Kg



ESBC256 Size: 1620x650x650 mm Weight: 208Kg



ESBC512 Size: 3240x1300x1300 mm Weight: 416Kg

Aerobic/Anaerobic Culture Bottle

Aerobic/Anaerobic Culture Bottles are compatible with BC Automated Blood Culture Systems to detect microorganisms from blood and normally sterile body fluids (SBF).

Features

- Nutritional media provide a robust environment for microbial growth
- Specialized bottles for detection and recovery of L-form Bacteria
- Visual, irreversible color change helps to assure of accurate detection
- Resins offer effective antimicrobial neutralization
- Shatter-proof plastic bottles reduce potential for biohazard exposure
- Compatible with other colorimetric technology systems

Specifications

Bottle Type		Specimen Type	Specimen volume
	Type I Aerobic Culture Bottle	blood and SBF	8-10 mL
	Type II Anaerobic Culture Bottle	blood and SBF	8-10 mL
	Type III Pediatric Culture Bottle	blood and SBF	1-3 mL
	Type IV L-form Bacterial Culture Bottle	blood and SBF	8-10 mL

*Cases of 25,100 or 200 bottles

Aerobic/Anaerobic Culture Bottle (fluorescence method)

Aerobic/Anaerobic Culture Bottles (fluorescence method) are compatible with fluorescent based instruments to detect and recover a wide range of organisms.

Features

- Optimized gas environment for microbial growth
- More sensitive CO2 sensor assure recovery of a wide range of organisms
- More unmatched combination of fluorescent indicators makes results earlier
- Compatible with fluorescent based instruments





9550 3

Specifications

Bottle Type	Specimen Type	Specimen volume
Type I Aerobic Culture Bottle	blood and SBF	8-10 mL
Type II Anaerobic Culture Bottle	blood and SBF	8-10 mL
Type III Pediatric Culture Bottle	blood and SBF	1-3 mL
Type IV L-form Bacterial Culture Bottle	blood and SBF	8-10 mL

*Cases of 25,100 or 200 bottles

ES-MA120 Automatic Microbiological ID/AST Analysis System



Features:

- 1. Provide identification and antimicrobial susceptibility testing(AST) results
- 2. Help clinicians to select the best antibiotics
- 3. Support epidemiological investigation, drug resistance trend analysis and hospital infection management
- 4. Test principle: Colorimetry for identification/Turbidimetery for AST
- 5. Self-designed Analyze system for easy and accurate identification
- 6. Over 1000 species of bacteria and yeast
- 7. Over 30 antimicrobial agents per plate for better resistance detection
- 8. Support LIS/HIS and WHONET integration

